Carbanion Hybridization of Thiophosphonamide-Stabilized Anions: Remarkable Steric and Solvation Effects

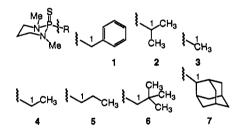
Scott E. Denmark* and Kevin A. Swiss

Roger Adams Laboratory. Department of Chemistry University of Illinois, Urbana. Illinois 61801

Received August 18, 1993

The study of structure and bonding in organolithium compounds has experienced a renaissance over the past 10–15 years. Dramatic advances in the determination of structure in the solid¹ and the solution states² as well as by computational analysis³ have revealed a startling diversity of bonding arrangements, commonplace fluxional behavior, and hypercoordination. These revelations are of no small interest to the synthetic organic chemist as this panoply of structural attributes is critical for understanding the chemistry of these indispensable reagents.⁴ As part of our program on the structure of phosphorus-stabilized anions,⁵ we now report a study of lithiated thiophosphonamides which provides insights into the delicate balance of factors governing hybridization and bonding.

We have recently described the structures of thiophosphonamide anions derived from 1 and 2.5^{c} In solution, Li⁺1⁻ and Li⁺2⁻ displayed the following characteristics: monomeric structure; solvent-separated ion pairs; nearly planar sp² carbanionic carbon; and for Li⁺2⁻, a barrier of rotation of 9.1–11.4 kcal/mol. In the solid state Li⁺1⁻ showed a planar sp² carbanionic carbon. Subsequent examination of the adamantyl analog Li⁺7⁻ revealed a similar behavior (Table I). This anion also displayed an sp² carbanionic carbon, as evidenced by a large upfield shift of the ³¹P NMR resonance, a very large increase in ¹J_{CP}, and a small ⁷Li NMR $W_{1/2}$ at low temperature.



Our study was initially intended to determine the rotational thermodynamic parameters of the anions. We were therefore astonished to find upon deprotonation of the methyl (3), ethyl (4), and *n*-propyl (5) analogs very different anionic species. Unlike the previous compounds, Li⁺4⁻ and Li⁺5⁻ showed only small changes in the ${}^{1}J_{CP}$ and ${}^{1}J_{CH}$ and the δ ${}^{31}P$ NMR resonance,

Table I. Selected NMR Data for Li⁺1⁻, Li⁺2⁻, Li⁺3⁻, Li⁺4⁻, Li⁺5⁻, and Li⁺7⁻

compd	$\Delta \delta$ ³¹ P, ppm ^{<i>a.b</i>}	$\Delta^1 J_{CP}$, Hz ^{<i>a</i>,<i>c</i>}	$\Delta^1 J_{CH}, \mathrm{Hz}^{a,d}$	⁷ Li W _{1/2} , Hz ^e
Li+1-	-15.9	90	25.8	4.0
Li +2 -	-22.4	100		3.6
Li+7-	-20.4	129		2.7
Li +3 -	15.4	-18	-1.8	19.6
Li +4 -	3.7	4	2.1	16.0
Li +5 -	-7.6	33	6.8	16.4

^a Δ datum = (datum anion) – (datum neutral); negative numbers are upfield shifts. ^b 121 MHz ³¹P, -105 °C, THF-d₈. ^c 125 MHz ¹³C, -99 °C, THF-d₈. ^d HC(1), 100 MHz ¹³C, Het2dj determined at 2.0 °C, THFd₈. ^e 116 MHz ⁷Li, -105 °C, THF-d₈.

indicating that the carbanionic carbon has hybridization similar to that of its neutral precursor and that little anionic charge accumulated on the carbanionic carbon and the phosphorus atoms (Table I).^{5,6} Moreover, investigation of Li⁺3⁻ revealed still greater divergence. The *downfield shift* in the ³¹P NMR and corresponding *decrease* of ¹J_{CP} suggest a stronger electropositive lithium interaction with the carbanionic carbon. The large $W_{1/2}$ for the ⁷Li NMR indicated a highly asymmetric environment around the lithium cation compared to Li⁺1⁻ and Li⁺2⁻.⁷ These data provide strong evidence for an sp³ hybridized anion with some type of lithium carbon contact.

To support this hypothesis, $Li^{+}3^{-}$ and $Li^{+}4^{-}$ were investigated using ${}^{6}Li^{-1}H$ heteronuclear NOE spectroscopy (HOESY).⁸ In both cases, a strong heteronuclear NOE between HC(1) and the lithium atom was found. However, the strongest evidence for the lithium-carbon interaction came from observation of direct ${}^{6}Li^{-1}3C$ coupling.⁹ Upon the cooling of solutions of ${}^{6}Li^{-}$ and ${}^{13}C$ -labeled anions, C(1) appeared as a triplet in the ${}^{13}C$ NMR spectra at very low temperature (in Me₂O)¹⁰ (${}^{6}Li^{+}3^{+-}$, ${}^{1}J_{13}C^{6}Li$ = 7.0 Hz at ${}^{-1}23 \, {}^{\circ}C; {}^{6}Li^{+}4^{+-}$, ${}^{1}J_{13}C^{6}Li$ = 6.2 Hz at ${}^{-1}39 \, {}^{\circ}C$). Further, upon irradiation of the ${}^{6}Li$ signal, the ${}^{13}C$ triplet collapsed to a singlet, assuring the origin of the ${}^{6}Li^{-13}C$ coupling. Collectively, these data unequivocally demonstrate the existence of a lithium carbon contact in Li^{+}3^{-}. Li^{+}4^{+}, and Li^{+}5^{-} in solution.

The spectroscopic studies clearly demonstrate that a range of carbanion hybridization is possible within the same family of compounds.¹¹ Thus the degree of pyramidalization of the carbanion is not uniquely determined by the nature of the stabilizing group and other factors must also be considered: (1) the electronic asymmetry of the local environment, (2) the degree of charge delocalization, (3) the accessibility of localized charge to metal cation contact, and (4) the degree of solvation of the attendant cation. The symmetry of the thiophosphonamide unit precludes significant pyramidalization due to electronic distortion and the planarity of the benzyl anion Li⁺1⁻ is easily understood due to charge delocalization. However, the dichotomy of aliphatic carbanion hybridization between the isopropyl (Li+2-) and adamantyl (Li+7-) compounds (sp² limit) and the methyl (Li+7-), ethyl (Li⁺4⁻), and *n*-propyl (Li⁺5⁻) compounds (sp³ limit) illustrates the importance of the factors 3 and 4 above. Thus, the steric encumbrance around the carbanionic centers in Li+2- and Li⁺⁷⁻ prevents the lithium and its attendant solvent molecules from forming a contact ion pair.

(10) No coupling could be observed in THF to the freezing point of the solutions.

(11) This behavior has also been noted in α -lithiosulfones;^{4b} however, the trend is quite different.

© 1993 American Chemical Society

^{(1) (}a) Setzer, W. N.; Schleyer, P. v. R. Adv. Organomet. Chem. 1985, 24, 353. (b) Seebach, D. Angew. Chem., Int. Ed. Engl. 1988, 27, 1624. (c) Williard, P. G. In Comprehensive Organic Synthesis; Additions to C-X π -Bonds, Part 1: Schreiber, S. L., Ed.: Pergamon Press: Oxford, 1991; Vol. 1, Chapter 1.1.

^{(2) (}a) Wardell, J. L. In Comprehensive Organometallic Chemistry; Wilkinson, G., Stone, F. G. A., Abel, E. A., Eds.; Pergamon Press: Oxford, 1982; Vol. 1, p 43. (b) Wakefield, B. In Comprehensive Organometallic Chemistry; Wilkinson, G., Stone, F. G. A., Abel, E. A., Eds.; Pergamon Press: Oxford, 1982; Vol. 7, p 1. (c) Fraenkel, G.; Hsu, H.; Su, B. M. In Lithium: Current Applications in Science. Medicine and Technology; Bach, R. O., Ed.; Wiley: New York, 1985; p 273. (d) Collum, D. B. Acc. Chem. Res. 1993, 26, 227.

^{(3) (}a) Schleyer, P. v. R. Pure Appl. Chem. 1984, 56, 151. (b) Kranz, M.; Dietrich, H.; Mahdi, W.; Müller, G.; Hampel, F.; Clark, T.; Hacker, R.; Neugebauer, W.; Kos, A. J.; Schleyer, P. v. R. J. Am. Chem. Soc. 1993, 115. 4698 and references cited therein.

^{(4) (}a) Wakefield, B. J. Organolithium Methods; Academic Press: San Diego, CA, 1988. (b) Boche, G. Angew. Chem., Int. Ed. Engl. 1989, 28. 277.
(c) Brandsma, L.; Verkruijsse, H. D. Preparative Polar Organometallic Chemistry: Springer-Verlag: Berlin, 1987; Vol. 1.

 ⁽b) Janusha, L., Velkuljski, H. D. 1967, Vol. 1.
 (c) AD Denmark, S. E.; Dorow, R. L. J. Am. Chem. Soc. 1990, 112, 864.
 (b) Denmark, S. E.; Miller, P. C.; Wilson, S. R. J. Am. Chem. Soc. 1991, 113, 1468.
 (c) Denmark, S. E.; Swiss, K. A. J. Am. Chem. Soc. 1993, 115, 3826.

⁽⁶⁾ Bernardi, F.; Schlegel, H. B.; Whangbo, M.-H.; Wolfe, S. J. Am. Chem. Soc. 1977, 99, 5633.

⁽⁷⁾ Since ⁷Li has a medium quadrapole moment (Q = -0.037, $I = \frac{3}{2}$), narrow ⁷Li lines usually indicate symmetric (tetrahedral) environments.

^{(8) (}a) Bauer, W.: Schleyer, P. v. R. Magn. Reson. Chem. 1988, 20, 827.
(b) Bauer, W.; Clark, T.; Schleyer, P. v. R. J. Am. Chem. Soc. 1987, 109, 970.
(c) Bauer, W.; Feigel, M.; Müller, G.; Schleyer, P. v. R. J. Am. Chem. Soc. 1988, 110, 6033.
(d) Bauer, W.; Müller, G.; Pi, R.; Schleyer, P. v. R. Angew. Chem. Int. Ed. Engl. 1986, 25, 1103.

 ^{(9) (}a) Seebach, D.; Hässig, R.; Gabriel, J. Helv. Chim. Acta 1983, 66, 308. (b) Seebach, D.; Gabriel, J.; Hässig, R. Helv. Chim. Acta 1984, 67, 1083.
 (10) No coupling could be observed in THF to the freezing point of the

Table II. Effect of Temperature and HMPA on Hybridization

compd	Т, °С	$\Delta \delta$ ³¹ P, ppm ^{<i>a.b</i>}	$\Delta^1 J_{\rm CP}, {\rm Hz}^{a,c}$	$\Delta^1 J_{CH}, Hz^a$
sp ² range		-15.9 → -22.4	90 → 129	25.8
Ĺi+6-	-114	-19.9	80	31.7 ^d
Li +6 -	-94	-18.2	64	20.4 ^e
Li +6 -	-5	-7.4	19	7.6°
Li(h)4+6-	-100	-14.3	90	31.1 ^d
$Li(h)_4^+4^-$	-100	-9.3	88	29.0⁄
$Li(h)_4 + 3^-$	-100	1.3	72	21.6
$Li(h)_4^+3^-$	-5	8.1	36	12.4
sp ³ range		15.4 → -7.6	<u>-18 → 33</u>	$-1.8 \rightarrow 6.8$

^{*a*} Δ datum = (datum anion) – (datum neutral); negative numbers are upfield shifts. ^{*b*} 121 MHz ³¹P, THF-*d*₈. ^{*c*} 125 MHz ¹³C, -105 °C, THF*d*₈. ^{*d*} 125 MHz ¹H-coupled DEPT. ^{*c*} 125 MHz ¹³C, Het2dj. ^{*f*} 500 MHz ¹H (¹³C enriched).

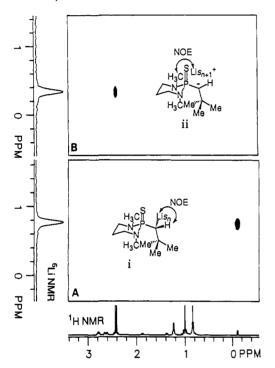


Figure 1. ${}^{6}\text{Li}{}^{-1}\text{H}$ HOESY spectra of Li ${}^{+6}$ (THF- d_8 , ${}^{6}\text{Li}$ NMR was externally referenced to 1 M LiCl in D₂O). Spectrum A, $-5 {}^{\circ}\text{C}$; spectrum B, $-94 {}^{\circ}\text{C}$. The ${}^{1}\text{H}$ spectrum depicted is at $-5 {}^{\circ}\text{C}$, and some resonances have been truncated.

To test this hypothesis, we prepared the neopentyl phosphonamide 6. The NMR spectra of Li⁺6⁻ at -5 °C (THF- d_8) showed little change in ${}^{1}J_{CP}$ and ${}^{1}J_{CH}$, strongly suggesting an sp³ hybridized carbanionic carbon with a lithium contact (Table II).¹² This conclusion was verified by a 6Li-1H HOESY experiment which revealed a large heteronuclear NOE between the HC(1) and lithium, Figure 1. When the solution of the anion was cooled, the diagnostic indicators of hybridization changed continuously. At lower temperature (-94 °C), the spectra of Li⁺6- were characteristic of an sp² hybridized carbanion, i.e., a larger upfield ³¹P NMR shift and increased ${}^{1}J_{CP}$ and ${}^{1}J_{CH}$. Furthermore, a ⁶Li-¹H HOESY experiment revealed no heteronuclear NOE between the HC(1) and the lithium but, rather, between the N-methyl protons and the lithium! At still lower temperature, the hybridization changed further in the direction of the sp² limit as seen in the significant increase in ${}^{1}J_{CP}$ and ${}^{1}J_{CH}$.¹³ Thus, at -5 °C in THF, Li⁺6⁻ displays the characteristics of an sp³

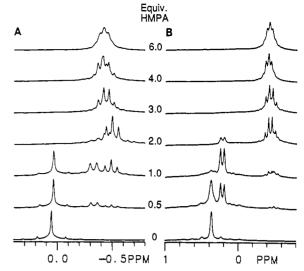


Figure 2. ⁷Li NMR spectra (THF/Et₂O, -123 °C, externally referenced to 1 M LiClin D₂O) of HMPA titrations. Spectral stack A, Li⁺2⁻; spectral stack B, Li⁺4⁻.

carbanion (with lithium contact), while at -94 °C it has the properties of an sp² carbanion. This remarkable temperature dependence of hybridization can be understood in terms of the differential solvation of two contact ion pairs, Figure 1. The carbon contact ion pair i must have fewer solvent molecules than the heteroatom contact ion pair ii, which in turn has fewer solvent molecules than the solvent-separated ion pair. As the solution is cooled, the sequestering of solvent is coupled with a sliding of the lithium moiety from carbon to the N-P-S region and ultimately to separation. That the rehybridization process is a consequence of a change in solvation is supported by the calculated $\Delta H = -3.2$ kcal/mol and $\Delta S = -16.4$ eu for the equilibrium [sp³] \approx [sp²] (from the temperature dependence of ¹J_{CP}).

Since lithium solvation was shown to be crucial to the hybridization of the anions, we probed the nature of the association employing hexamethylphosphoric triamide (HMPA(h)) titrations,¹⁴ Figure 2. With Li⁺2⁻ (and Li⁺1⁻) we found behavior characteristic of solvent-separated and/or weak contact ion pairs in THF. On the other hand, Li⁺4⁻ (and Li⁺3⁻ and Li⁺5⁻) displayed characteristics of a contact ion pair. After two or more equivalents of HMPA were added, the carbon-lithium contacts in Li⁺4⁻ (and Li⁺3⁻ and Li⁺5⁻) were heterolyzed to solvent-separated ion pairs. These new anions are for the most part sp² hybridized, e.g., Li(h)₄⁺4⁻ showed a large increase in ¹J_{CP} and ¹J_{CH}. However, Li(h)₄⁺3⁻ still showed a significant temperature dependence of hybridization reminiscent of Li⁺6⁻.

In summary, we have demonstrated the importance of steric encumbrance and solvation in the hybridization of lithiated thiophosphonamide anions. The continuum of hybridization states dramatically illustrates the balance of steric, electronic, and medium effects on the nature of the carbon-lithium bond. The manifestation of these differences in hybridization and bonding in chemical reactivity are under examination.

Acknowledgment. We are grateful to the National Institutes of Health (GM 45532) for generous support of this research. We acknowledge Dr. Vera Mainz for NMR technical assistance.

Supplementary Material Available: Preparation and full spectroscopic characterization of 1-7, $3^{-13}C$, and $4^{-13}C$ and tables of ¹H, ⁷Li, ¹³C, and ³¹P NMR spectra for Li⁺1⁻ to Li⁺7⁻ (112 pages). This material is contained in many libraries on microfiche, immediately follows this article in the microfilm version of the journal, and can be ordered from the ACS; see any current masthead page for ordering information.

⁽¹²⁾ The data presented in Table II are compared to the ranges for sp²and sp³-type anions from Table I and are well documented elsewhere: (a) Albright, T. A. Org. Magn. Reson. 1976, 8, 489. (b) Duangthai, S.; Webb, G. A. Org. Magn. Reson. 1983, 21, 125. (c) Webb, G. A.; Simonnin, M.-P.; Seyden-Penne, J.; Bottin-Strzalko, T. Magn. Reson. Chem. 1985, 23, 48.

Seyden-Penne, J.; Bottin-Strzalko, T. Magn. Reson. Chem. 1985, 23, 48. (13) The values for $Li(h)_4^+6^-$ in THF at -114 °C closely approximated those for the HMPA separated ion pair $Li(h)_4^+6^-$ at -100 °C.

⁽¹⁴⁾ Reich, H. J.; Borst, J. P. J. Am. Chem. Soc. 1991, 113, 1835 and references cited therein.